

ACES ELECTRONICS CO., LTD.

TWSE: 3605







Disclaimer Statement

- This presentation and release contain "forward-looking statements" which may include projections of future results of operations, financial condition or business prospects based on our own information and other sources.
- Our actual results of operations, financial condition or business prospects may differ from those expressed or implied in these forward-looking statements for a variety of reasons, including but not limited to market demand, price fluctuations, competition, international economic conditions, supply chain issues, exchange rate fluctuations and other risks and factors beyond our control.
- ◆ The forward-looking statements in this release reflect the current belief of ACES as of the date of this release. ACES undertakes no obligation to update these forward-looking statements for events or circumstances that occur subsequent to such date.











Contents

- Company Overview
- Business & Product Strategies
- Financial Results
- 4 Q&A











Global Top 100 Connector Manufacturers Research Report

~Connecting to the future at high speed~

- According to the research report by (published in 2023), ACES
 Group has consistently ranked among the top 50 global connector manufacturers
 for three consecutive years (2020-2022), securing the 46th position globally.
- As one of the top 4 connector manufacturers in Taiwan, we are committed to providing the best solutions and high-quality products.



Being A Leading Brand in Connectors Industry







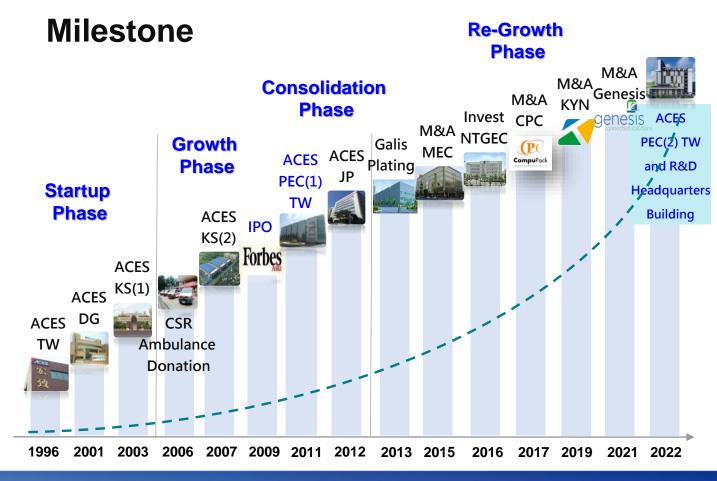




Profile

- ACES Group Established in Nov. 1996.
 - ✓ Over 5,000 employees worldwide.
 - ✓ Headquarters: Zhongli, Taoyuan, Taiwan.
 - ✓ Factories: Taiwan, Dongguan, Kunshan, Philippines, and Vietnam.
 - ✓ Overseas Sales Offices: Japan, Singapore, Germany, USA, India, and UK.
- We are focusing on designing/producing/selling high precision connectors, cables, metal stamping, injection molding, precision machining, etc., and solution of electronic devices.
- ◆ End Product including: <u>Industrial equipment, Cloud, Server, Automotive</u> Electronics, NB, Consumer Electronics, and Medical Industry.















ACES Group





廣迎新 Stamping Metal Genesis Group Connectors



Cable Group

Connector Group

MEC TW **MEC Taiwan**

ACES TW ACES Taiwan

ACES KS **ACES Kunshan**

KYN TW KYN Taiwan

GTW Genesis Taiwan

MEC KL **MEC Kunshan**

ACES PEC TW ACES PEC Taiwan

ACES DG ACES Dongguan

KYN DG KYN Dongguan

GUSA Genesis USA

MEC HPT MEC Dongguan

ACES VN

ACES JP

ACES Japan

(office)

ACES Galis GALIS Kunshan Plating

PLX **Genesis Dongguan**

MEC PHIL **MEC Philippines** ACES Vietnam

ACES SG **ACES Singapore** (office)

ACES Precision Machinery

ACES HY

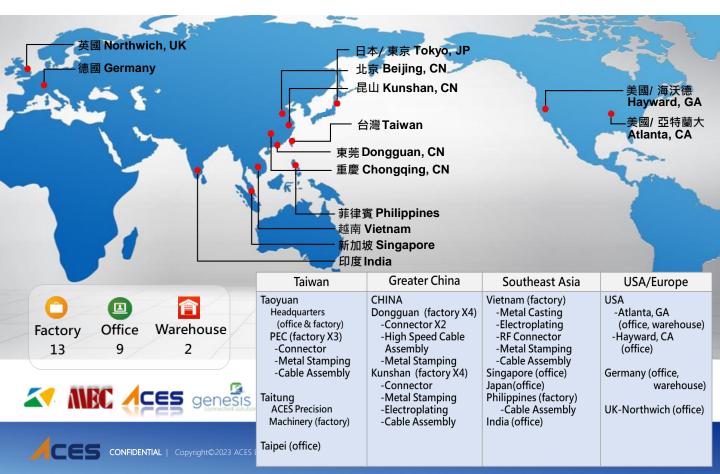








Global Service Footprints



ESG Achievements





ENVIRONMENT





- Carbon emission reduced by 4.09% from last year.
- Power consumption reduced by 11.33% from last year.
- Certified for ISO14064.
- Certified for ISO14001.
- Certified for ISO45001.
- Pledge of Hazardous
 Substance-Free Products.
- Pledge of Non-use of Conflict Minerals.

- Community investment reached NT\$2.96 million.
- Local procurement amount reached NT\$1.98 billion.
- Donations 4 mobile library vehicles.
- 10 cases of industry-academic collaboration projects.
- Average employee training is 6.91 hours.
- No significant occupational accidents reported.

- R&D expenses reached NT\$
 5.73 billion.
- Accumulated total of 496 patents.
- Customer satisfaction reached 119.5 points.
- Green procurement amounted to NT\$ 4.41 million.
- Average salary increase rate reached 4.41%.
- No incidents of human rights and ethical issues reported.







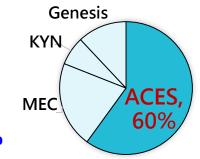






Plant Overview- 宏致ACES

Proportion: Taiwan 15% / China 80% / Vietnam 5%



總部	精工中心	東莞宏致	昆山宏致	加利斯金屬	越南宏致
Headquarters	Precision Engineering Center	Dongguan Plant	Kunshan Plant	Galis Plating	Vietnam Plant
*Sales	*R&D *Molding, Stamping *Connector *High Speed Cable *Electronic System Solutions	*Sales.R&D *Tooling *Molding, Stamping *Cable Assembly	*Sale.R&D *Tooling *Molding, Stamping *Connector *Car Connector	*Plating	*Plating, Stamping *Cable *Connector





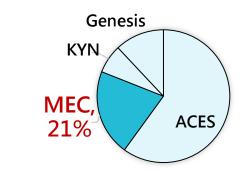






Plant Overview- 龍翰MEC

Proportion: Philippines 50% / Kunshan 30% /



Dongguan 15% / Taiwan 5% 台灣龍翰 菲律賓龍翰 **MEC Electronics** MEC IMEX Inc. (Philippines) Corp. 'AC/DC Power 'Sales, R&D Cable 'High Speed *Equipment cable

Power Cable 'Industrial Power Cable

昆山龍翰

MEC SUZHOU ELECTRONICS CO., LTD.

*NB Connector & Cable *Automotive **Electronics Cable** 'Industrial Power Cable

東莞奇翰

MEC Homepride Tech. Inc.

'Multimedia Cable

*External Electronic Cable

'High Speed Cable





Automotive ...















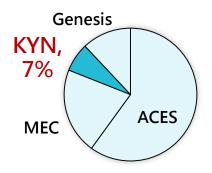






Plant Overview- 廣迎新KYN

Proportion: Taiwan 10% / China 90%



台灣廣迎新	東莞廣迎新	昆山廣迎新		
KYN Taiwan	KYN Dongguan	Kunshan Plant		
*Stamping Metal *Server components	*Stamping Metal	*Stamping Metal		
& chassis *Automotive Electronics & Cooling Mechanisms				







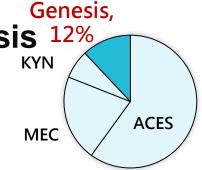




Plant Overview- 創世紀Genesis 12%

Proportion:

China 70% / Taiwan 30%



台灣創世紀/美國	昆山宏致	東莞普利星
GTW / GUSA	GTN	PLX
*Sales, R&D, High Speed Cable *Product Management, Procurement Center, Logistics Center"	*RF Connector *Shielding *Heat sink	*Connector, Cable











Strategic Planning for main market category



Industry
UPS,
Smart Industrial
Equipment,
Industrial Computer

Cloud
Server,
Network
Equipment,
RF
STB
Modem

Automobile
ADAS,
Smart Cabin,
Connected
Vehicle
Technology

Laptop
Computer,
Consumer
Electronics













Industrial Industry



UPS, Smart Industrial Equipment, Industrial Computer



















Circular Connector



Water Proof Cable



Servo Motor Connector& Cable











Cloud Communication Industry Server, Network Equipment, RF, STB, Modem, Router Cooling Fan **Power and Signal Device Signal** Connector/Cable High Speed Cable SFP, QSFP, SlimSAS, MCIO.... Metal bracket **Power Connector** High Speed Cable

Storage **Device Signal**

O Connector

Storage





RJ Conn.

RF Connector



Server chassis







SAS&SFF8639

Connector

Control

panel signal

PCIE

CEM Cable /

Flyover Cable

Automobile Industry ADAS, Smart Cabin, **Connected Vehicle Technology** Smart antenna HV Conn. BMS Conn. Ultrasonic Park Assist. Holder IN-vehicle infotainment Audio tuner, DSP, demodulator IVI/digital cockpit EV Charger Motor electronic control components mmWave Holder 24G~77G **ADAS Electronic Control Unit ECU**













Computer Peripherals Consumer Electronics

Laptop Computer, **Consumer Electronic**















Mag Fit Connector











Shielding BTB



Connector



FFC/FPC Connector



Gen-Z














Market Analysis and Forecast















Revenue changes in recent years

Unit NTD: B (Billion) 120.00 60% 105.8B 103.9B 80.6B 73.1B **31%** 80.00 30% 67.1B 63.2B **1**9% **10% 4** 9% 40.00 0% **4** -2% **▲-2**3% 0.00 -30% 2018 2019 2020 2021 2022 2023/1-9 ■ ACES ■ MEC ■ KYN ■ Genesis ■ Other ▲ YOY











Consolidated Statement of Comprehensive Income - Cumulative

Unit: NT\$ Thousand (Except Per Share Data)

	Sep 30, 2 (Unaudi		Sep 30, 2 (Unaudi		YoY Change %	
Sales Revenue ^(a)	6,318,090	100%	8,157,881	100%	(22.6%)	
Cost of Goods Sold	(5,041,383)	(79.8%)	(6,393,771)	(78.4%)	(21.2%)	
Gross Profit	1,276,707	20.2%	1,764,110	21.6%	(27.6%)	
Operating Expenses	(1,559,456)	(24.7%)	(1,627,926)	(20.0%)	(4.2%)	
Operating Income (Loss)	(282,749)	(4.5%)	136,184	1.7%	(307.6%)	
Net Non-operating Income	113,840	1.8%	350,657	4.3%	(67.5%)	
Income (Loss) before Tax	-168,909	(2.7%)	486,841	6.0%	(134.7%)	
Income Tax Benefit (Expense)	(7,627)	(0.1%)	(97,775)	(1.2%)	(92.2%)	
Net Income (Loss)	(176,536)	(2.8%)	389,066	4.8%	(145.4%)	
EPS (NT\$)	(NT\$1.30)		NT\$2.91			
Depreciation & Amortization	520,313	8.2%	507,891	6.2%		
EBITDA (Operating Income + D&A)	237,564	3.8%	644,075	7.9%		

⁽a) Sales Revenue includes both shipping revenue and revenue from sale of scraps.

⁽b) Accounting Firm: KPMG Certified Public Accountants











Five-year operating results

Unit: NT\$ Thousand (Except Per Share Data)

	Sep 30 2023 (Unaudited)		2022 (Audited)		2021 (Audited)		2020 (Audited)		2019 (Audited)	
Sales Revenue ^(a)	6,318,090	100%	10,392,504	98%	10,575,862	100%	8,062,865	100%	7,311,836	100%
Cost og Goods Sold	(5,041,383)	(79.8%)	(8,159,619)	(77.2%)	(8,146,641)	(77.0%)	(6,226,899)	(77.2%)	(5,639,431)	(77.1%)
Gross Progit	1,276,707	20.2%	2,232,885	21.1%	2,429,221	23.0%	1,835,966	22.8%	1,672,405	22.9%
Operating Expenses	(1,559,456)	(24.7%)	(2,176,138)	(20.6%)	(1,915,218)	(18.1%)	(1,487,428)	(18.4%)	(1,403,917)	(19.2%)
Operating Income (Loss)	(282,749)	(4.5%)	56,747	0.5%	514,003	4.9%	348,538	4.3%	268,488	3.7%
Net Non-operating Income	113,840	1.8%	258,316	2.4%	74,910	0.7%	(25,117)	-0.3%	87,545	1.2%
Income (Loss) begore Tax	(168,909)	(2.7%)	315,063	3.0%	588,913	5.6%	323,421	4.0%	356,033	4.9%
Income Tax Benegit (Expense)	(7,627)	(0.1%)	(91,730)	(0.9%)	(80,742)	(0.8%)	(63,475)	(0.8%)	(53,316)	(0.7%)
Net Income (Loss)	(176,536)	(2.8%)	223,333	2.1%	508,171	4.8%	259,946	3.2%	302,717	4.1%
EPS (NT\$)	(NT\$1.30)		NT\$1.68		NT\$4.16		NT\$2.26		NT\$2.55	
Depreciation & Amortization	520,313	8.2%	698,657	6.7%	593,173	5.6%	465,955	5.8%	456,141	6.2%
EBITDA (Operating Income + D&A)	237,564	3.8%	755,404	7.3%	1,107,176	10.5%	814,493	10.1%	724,629	9.9%

⁽a) Sales Revenue includes both shipping revenue and revenue grom sale og scraps.

⁽b) Accounting girm: KPMG Certigied Public Accountants











Q&A

宏致集團

ACES GROUP 連接無限可能的未來與願景 MORE SOLUTIONS FOR RELEVANT CONNECTIONS









